

General Manager's Report AGM 2023 Russ Christianson



## People Together Are Stronger

#### 2022 Highlights

- Thank you to the board, staff and volunteers
  - Membership increased by 18% in 2022
    - Aron Indigenous Circle
    - Aron Talks: The Future We Want
      - Almost fully open! 11 months
        - 159% increase in revenue
  - Canadian films, concerts and comedy
    - Overall loss of (\$10,828)







## CASE STUDY Aron Theatre Co-operative

A new hope for an Ontario small town's downtown\*

See the case study snapshot

Download the full case study

Campbellford, a small town in Northumberland County, Ontario, halfway between Toronto and Ottawa, is home to the Aron Theatre. In 2009, the theatre was in trouble and the owner decided to shut the theatre down.

Fast forward 12 years. Aron Theatre is now a community co-operative and revitalized cultural hub in downtown Campbellford that has not only survived but thrived. This case study looks at the conversion of a privately owned theatre into a community-owned consumer co-operative and, in doing so, examines the manner in which a rural community in Ontario came together, via the co-operative solution, to defend its cultural heritage against much larger forces.



#### Beyond Crisis with Kai and Richard







#### **MAY 2022**

# Anniversary

#### SPECIAL EVENTS AT THE ARON THEATRE CO-OP

#### More than Hollywood!



#### **BROTHERHOOD**

Movie includes Q&A with the Canadian filmmaker Richard Bell. \$10 at arontheatre.com \$12 at the door

Sponsored by:





#### **RED DIRT SKINNERS CONCERT**

Great music, epic storytelling, humour and heartfelt emotions.

\$25 at arontheatre.com \$28 at the door Sponsored by:



campbellfordchrysler.ca



Ry: Clare 7hand

#### **ARON TALK**


Dealing with development. \$5 at arontheatre.com General admission

Sponsored by:

**Building Beautiful Housing Group** 



## OLG/TIFF Free Movie & Concession





#### Brotherhood (Director & Actors)

Richard, Perry & Gage





## **Brotherhood actor Gage and CDHS**






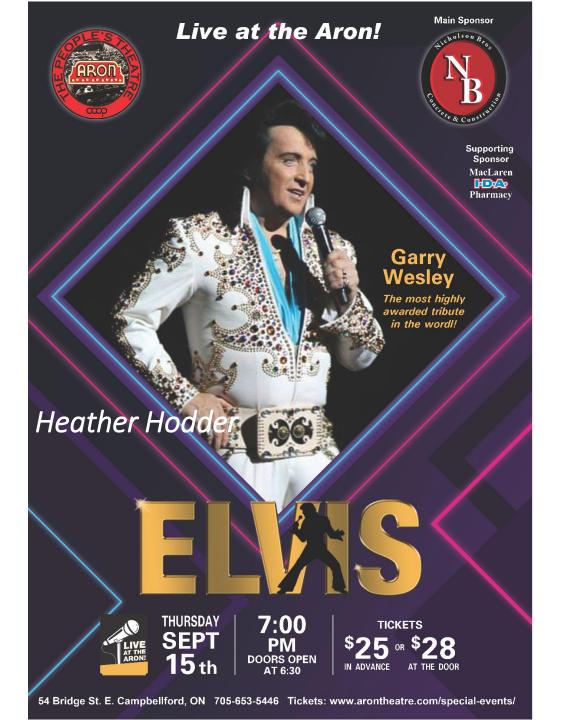
#### **Green Roof Maintenance**

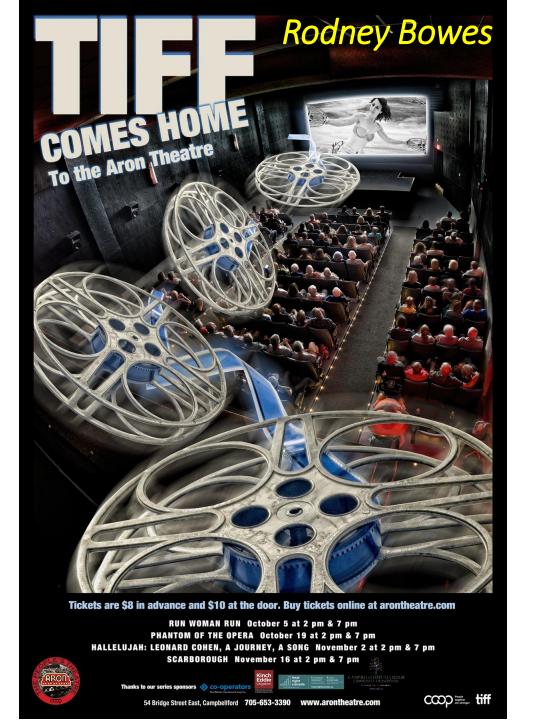




## Youth Engagement – CSCF Grant










## ELVIS (Garry Wesley) and Hosts






#### Andy Thompson – Sound & Lights





#### Volunteer Celebration Cake





#### **Community Room Designers**

Lise, Russ and Sheree





#### Wendy Laurier, Band and Friends





# THE FUTURE WE WANT FILMS to inspire to confect to


PEOPLE, PARTNERSHIPS
AND POSSIBILITIES
FOR FLOURISHING





#### Santa Clause Parades







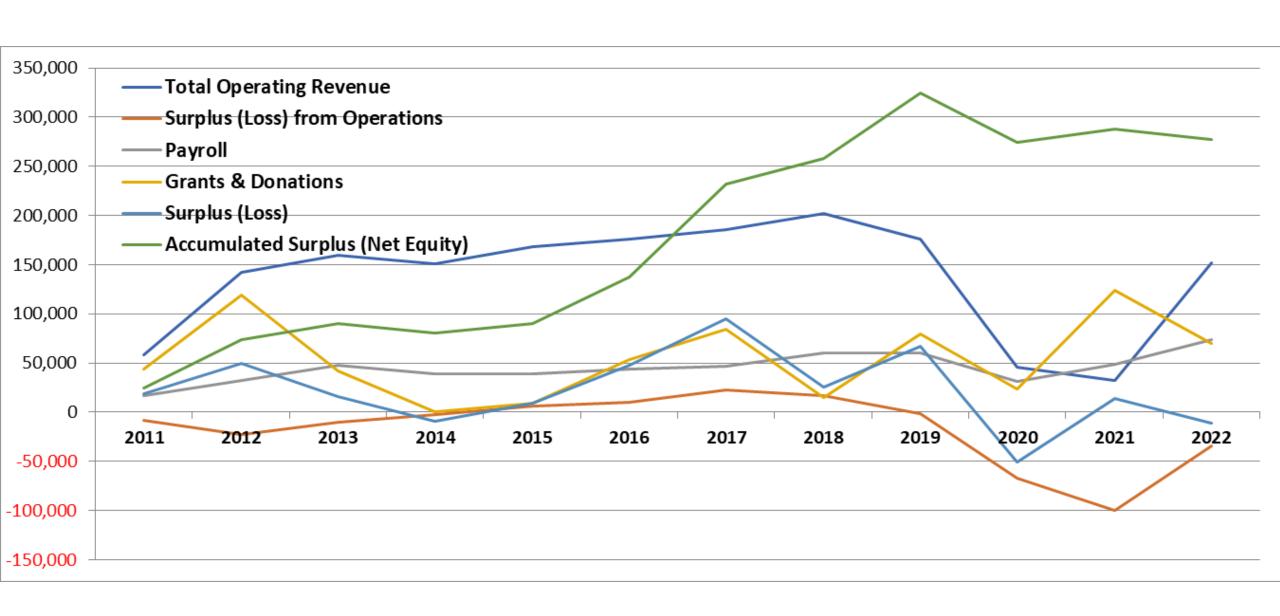
## A White Christmas (film) & St. Mary's Choir

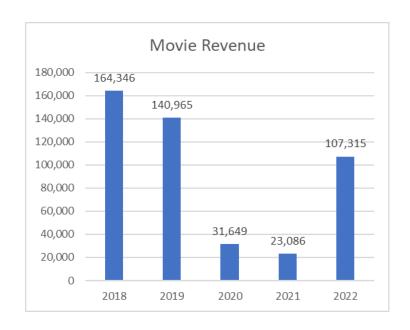


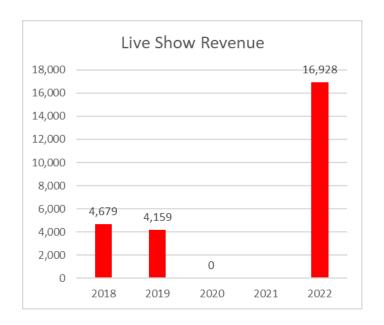


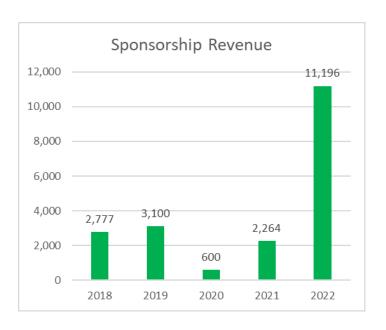


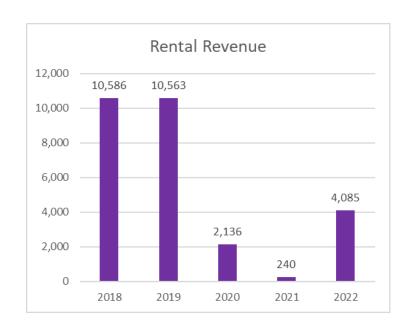
Aron Theatre Co-operative Inc.			Aron Theatre Co-operative Inc		
Balance Sheet			Income Statement		
Year ending December 31	2022	2021	Year ending December 31	2022	2021
Assets			Revenue		
Current Assets			Grants	40,500	38,345
Cash	36,280	72,369	Ticket sales	79,069	15,187
Accounts receivable	1,216	6,000	Concession sales	44,211	7,900
HST receivable		5	Memberships	7,504	6,348
Inventory	3,406	2,722	Miscellaneous income	8,000	3,987
Prepaid expenses	5,770		Advertising/Sponsorship	11,196	2,557
Total Current Assets	46,672	81,096	Rental	2,528	240
Captial Assets			Total Revenue	193,009	74,563
Building	297,798	292,698	Cost of Sales		
Amortization	-73,479	-61,941	Purchases	67,036	9,990
Net Building	224,319	230,757	Gross Margin	125,973	64,573
Equipment	153,640	124,026	Expenses		
Amortization	-99,994	-91,625	Advertising and promotio	n 1,354	5,607
Net Equipment	53,646	32,401	Amortization	19,908	20,245
Purchase of corporation	207,756	207,756	Computer expense	9,203	5,564
Net Capital Assets	485,721	470,914	Donations	496	300
Total Assets	532,393	552,010	Insurance	3,580	3,701
			Interest	6,215	5,821
<b>Liabilities and Net Assets</b>			Memberships & dues	866	845
Current Liabilities			Miscellaneous	324	1,581
Accounts Payable	18,692	8,233	Office	1,782	1,417
Deferred revenue		23,862	Professional fees	4,939	5,304
Total Current Liabilities	18,692	32,095	Property taxes	4,572	2,562
Bonds Payable			Repairs and maintenance	10,476	3,185
5 year bonds - 2.5%	76,613	75,848	Salaries and related bene	f 90,929	67,418
10 year bonds - 3.0%	41,249	40,048	Telephone	2,362	2,416
15 year bonds - 3.5%	78,326	75,677	Utilities	8,695	6,439
Total Bonds Payable	196,187	191,573	Total Expenses	165,701	132,405
CEBA Loan	40,000	40,000	Surplus (Loss)	-39,728	-67,832
Total Liabilities	254,879	263,668	Other Income		
Net Assets	277,513	288,342	Captial grant	28,900	81,700
Total Liabilities and Net Assets	532,393	552,010	Surplus (Loss)	-10,828	13,868

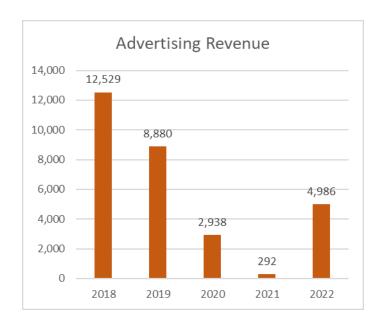


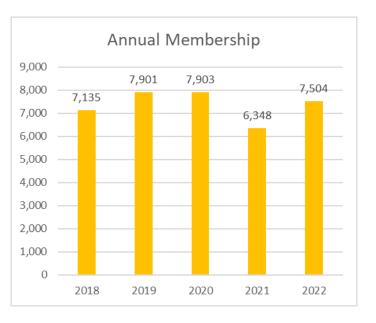














# Thank You!